#### » PRODUCT BROCHURE





### **NORTH AMERICA**

SEMI LOWLOADERS/LOWBOYS FLATBED SEMI-TRAILERS



MADE FOR YOUR MISSION



SEMITRAILERS FOR NORTH AMERI STZ-VL STZ-P 9 »P12 PLUS«

SERVICE AND SUPPORT

-000

»P12 PLUS« - COMBINATIONS ACCESSORIES AND OPTIONS | TEC

SPZ-L | SPZ-GL

ACCESSORIES AND OPTIONS | TEC

»BLADES«	

CONTENTS

•••	SEMI LOWLOADER AND FLATBED-SEMI-TRAILERS
	04
RICA	06

<u>-000</u>	SEMI LOWLOADER
	10
	12
	14
	16
CHNICAL DATA	18

• • • •	FLATBED SEMI-TRAILERS
	22
CHNICAL DATA	24

<u> </u>			SPECIAL /	APPLICATI	ON
				26	

### SERVICE AND SUPPORT LEAVE IT TO US!

Efficient transport essentially depends on two factors: the vehicle and the personnel. You must always be able to rely on both of them. With a unique combination based on service and training offers, Goldhofer contributes to ensuring that both vehicle and personnel will never let you down.



### 24H AVAILABLE **EMERGENCY HOTLINE**

We minimize your operational downtime by ensuring our service staff are ready to assist with a wide range of issues. In the event of an emergency, call our 24-hour hotline.

The staff at Goldhofer Inc. consider themselves members of each customer's technical support team and are prepared to assist around the clock to guarantee operations stay on track.

FOR 24/7 SUPPORT PLEASE CALL: Telephone: +1 954-433-5617

**USUAL BUSINESS HOURS:** Weekdays: 8:00 am - 6:00 pm (EST)



#### TRANSPORT ENGINEERING SPARE PARTS

- + Software programs for transport project management
- + Route surveys
- + Transport support through service engineering

### FROM MIRAMAR/FLORIDA

Our professional team in Miramar/Florida can support a wide range of issues such as building and converting vehicles, guiding complex transport cargos, delivering spare parts or carry out on-site repairs.

Our service technicians are all trained by the manufacturer and certified and are readily available to carry out diverse and multifaceted assignments directly on location. We offer after sales support throughout the life of each product we sell and support you actively in terms of maintenance.


Our approach ensures essential procedures are run early, damage is avoided, and equipment availability is significantly increased.

- + 24-hour service
- + Local service partner
- + Local spare parts supply
- + Technical support
- + Transport advice and trainings by Goldhofer

+ Fast availability + Local spare parts stock + Online electronic spare parts catalogue

#### REPAIRS

- + Maintenance and repair works
- + Workshop vehicles
- + In-house repair shop




### **SEMITRAILERS** FOR NORTH AMERICA


With a wide range of semitrailers Goldhofer pays attention to your everyday needs as well as to legal regulations, which differ from the many jurisdictions in North America. You can choose between different axles and steering options, fitting your daily business.



### FRICTION STEERED AXLES WITH AIR SUSPENSION



#### KNUCKLE-STEERED AXLES WITH AIR SUSPENSION

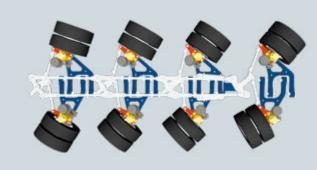




### TURNTABLE STEERED AXLES WITH AIR SUSPENSION



### MACPHERSON AXLE TECHNOLOGY »MPA«




TRANSPORT TECHNOLOGY


#### A GIANT FOR AMERICAN HIGHWAYS

The flexible workhorse uses components from premium manufacturers and stands for low maintenance during a long service life. Well thought out features ensure maximum safety and efficiency for your operations.

### KNUCKLE-STEERED AXLES WITH HYDRAULIC SUSPENSION



### STEERED PENDULAR AXLE WITH HYDRAULIC SUSPENSION



# **TESTED AND PROVEN** SINCE 1705

For years, the Goldhofer semi lowloaders have proven themselves as reliable partners in the heavy haulage industry. With a choice of various axle technologies, maximum frame strength and extendable decks plus a choice of vehicle widths and various wheelbases, our semi lowloaders set the standard.

#### SIMPLY RELIABLE

In the tough daily transport routine, time counts above all. In order to load and unload various loads as quickly as possible, our STZ-VL lowboy trailer can be driven over from the front. With increasing weight and volumes of the loaded goods, it is also crucial that the vehicles themselves are as light as possible and, at the same time, able to carry high payloads. The STZ-VL is a true champion in this case and it will make your transports safe and efficient.

#### GIANTS FOR AMERICAN HIGHWAYS

Our highway semi lowloaders are tailor-made to the needs of North American transport industry. The axle spacing between the tridems can be adjusted to fulfill the various North American regulations. The low driving height makes the shortest permittable route for your wide range of cargos possible.

### MIX AND MATCH FOR MORE FLEXIBILITY

The Goldhofer »P12 PLUS« is an innovative, flexible, and efficient transportation solution. Due to its modular design, it offers a PLUS of multiple combinations, allowing configuration for any project.

#### STZ-VL

10



#### STZ-P 9

12



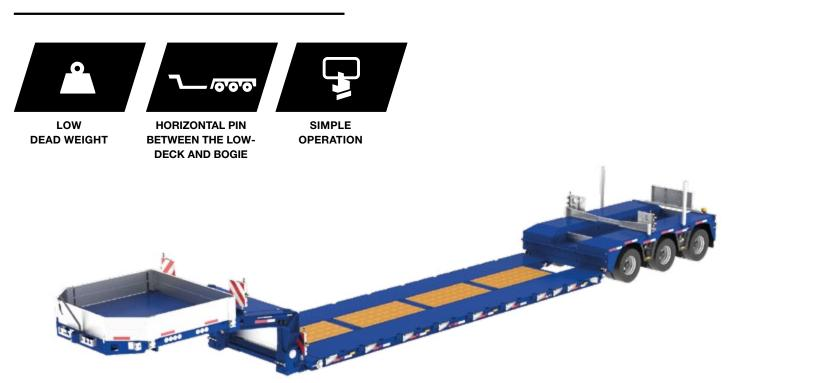
#### »P12 PLUS«

14





## STZ-VL SIMPLY RELIABLE



Gooseneck	Bridge design	Rear bogies
<ul> <li>+ Center beam, fifth wheel load 57,300 lbs/77,100 lbs/97,000 lbs [26t/35t/44t]</li> <li>+ Outside position beams, fifth wheel load 44,000 lbs/66,100 lbs <sup>[20t/30t]</sup></li> <li>+ Swing clearance radius 6' 11"-9' 2" <sup>[2,100-2,800 mm]</sup></li> </ul>	<ul> <li>+ Deck design: Flatbed with removable inlay mattresses</li> <li>+ Construction height 8"-1' <sup>[220-300 mm]</sup></li> <li>+ Rigid</li> <li>+ Single telescopic</li> </ul>	<ul> <li>+ Optional Trail King Booster axle</li> <li>+ Optional Flip Axle</li> <li>+ Width excavator boom recess* 2'6"/3'1" <sup>[760mm/960mm]</sup></li> <li>+ Axle compensation STZ-VL 10" <sup>[270 mm]</sup></li> <li>+ Number of axles 2-4 axles</li> </ul>
+ Hydraulic		
		*Depending on vehicle w



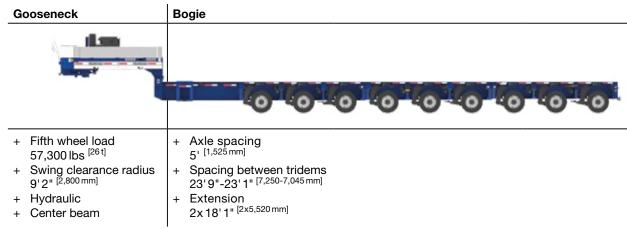
LOWBOY

YOUR NEFITS	»	•	n jeep dollies e payload	
INICAL TURES	+ + + +	Axle load ( <i>depending on country-</i> <i>related regulations</i> ) Tires Vehicle width Axle spacing	22,000-26,400 lbs at 50 mph [10-12 t at 80 km/h] 245/70 R 17.5 8' 4"/9' [2,550 mm/2,750 mm] 5' [1,525 mm]	
	+	Maximum steering an	ngle 45°	



### STZ-P9 **GIANTS FOR NORTH AMERICAN HIGHWAYS**







TRANSPORT TECHNOLOGY


YOUR IEFITS	<b>~</b> »	No assembly/dismantling Quickly ready in operation					
	∕»	Compliance with the legal r Universal utilization-capab	equirements for road haulage ble vehicle				
	~ »	<ul> <li>Tested and proven Goldhofer axle technology with components from premium manufacturers</li> <li>Low maintenance and long service life</li> </ul>					
	+	Axle load	26,400 lbs [12 t]				
0	+	Loading height	3'6" (+1'4"/-8") [1,080 mm (+400 mm/-200 mm)]				
	+	Axle compensation	2' [600 mm]				
	+ +	Tires Vehicle width	245/70 R 17.5 9'10" <sub>[2,990 mm]</sub>				
	+	Maximum steering angle	60°				

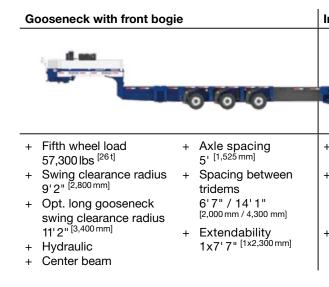
#### MAXIMUM EFFICIENCY

With the use of a tractor the length of the trailer can be shortened by pushing the rear bogie of the STZ-P 9 – even under load (of course it also can be extended again after passing a critical situation). That gives the vehicle the maneuverability and compact size needed to deliver different goods in the shortest possible time.



### »P12 PLUS« MASTER OF THE HIGHWAY







DRAWBAR COMBINATION Combination with intermediate and rear bogies for even bigger flexibility. 26,400 lbs [12 t]

281,000 lbs

245/70 R 17.5

3'7" (+1'4"/-8") [1,085 mm (+400 mm/-200 mm)]

[127 t]

2' [600 mm]

9'10" [2,990 mm]

60°

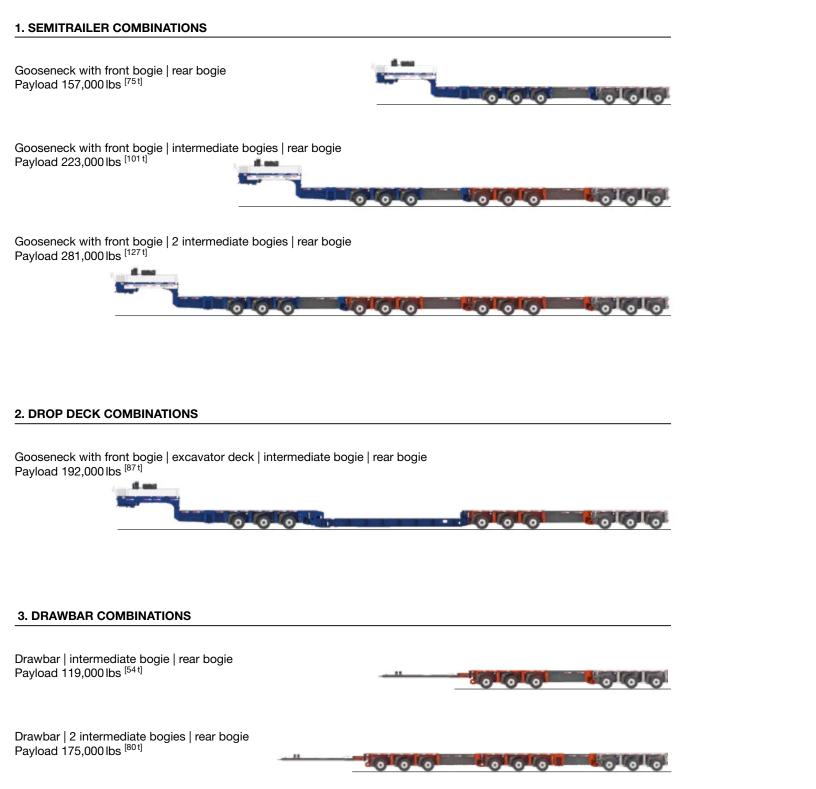
High	adaptability	
	adaptability	

- **BENEFITS** » Can be individually adapted to any transportation task
  - Multiple modular combinations
  - » Innovative design offers optimal dead weight-to-payload ratio in any transportation configuration
  - Ease of operation
  - **>>** Easy reverse driving with active automatic steering maximizing efficiency and time-savings

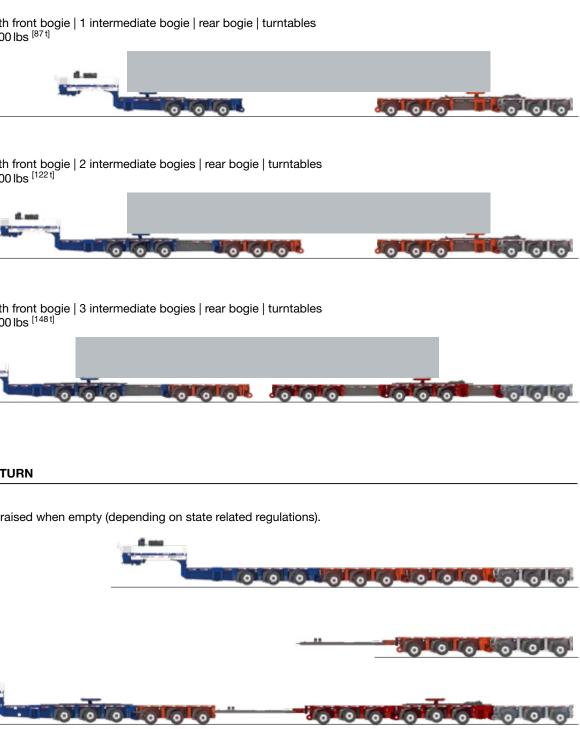
  - + Payload
  - + Loading height
  - + Axle compensation
  - + Tires
  - + Vehicle width
  - + Maximum steering angle

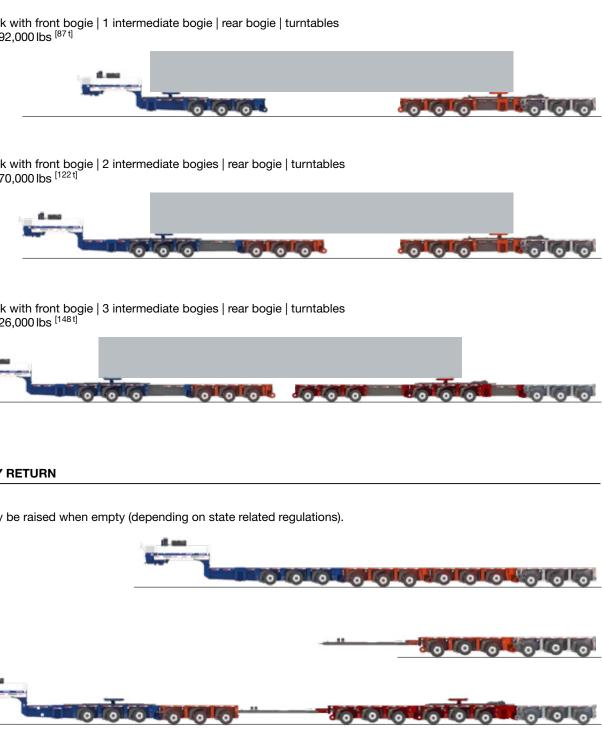
In	termediate bogies	Re	ear bogie
+	Axle spacing 5 <sup>,</sup> [1,525mm]	+	Axle spacing 5' <sup>[1,525 mm]</sup>
+	Spacing between tridems 6'7" / 14'1" [2,000 mm / 4,300 mm]	+	Spacing between tridems 6'7" / 14'1") [2,000 mm / 4,300 mm]
+	Extendability 2x7'7" <sup>[2x2,300 mm]</sup>		

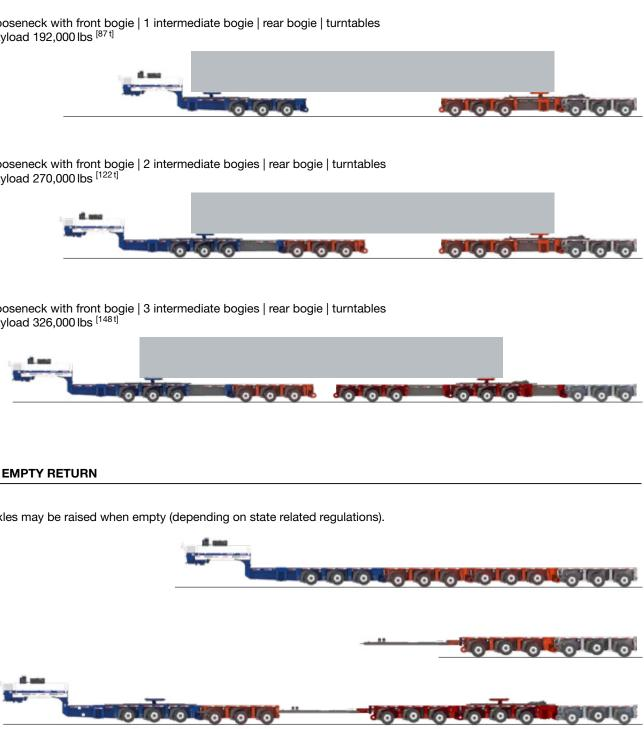
## »P12 PLUS« **COMBINATIONS**




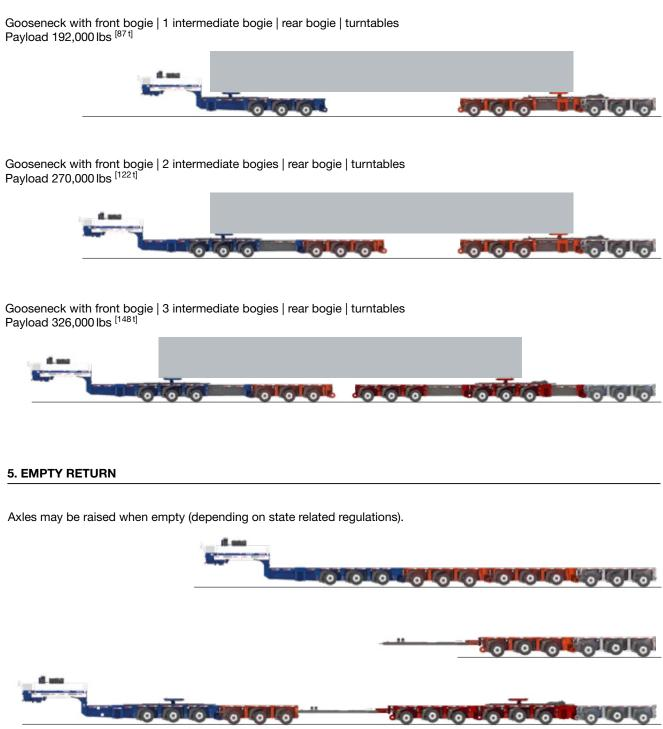
#### 4. LONG LOAD COMBINATIONS












### LOWBOY | SEMI LOWLOADER **ACCESSORIES AND OPTIONS**

## LOWBOY | SEMI LOWLOADER TECHNICAL DATA

					STZ-VL	STZ-P 9	»P12 PLUS«
GENERAL ACCESSORIES	<ul> <li>+ Knorr "TIM"/ Wabco "Smartboard"</li> <li>+ "easyCONTROL" remote steering</li> <li>+ Storage boxes under the loading platform</li> <li>+ Working lights</li> </ul>	O	TECHNICAL DATA	Axle load (depending on country- related regulations)	22,000-26,400 lbs at 50 mph [10-12 t at 80 km/h]	26,400 lbs [12 t]	26,400 lbs [12 t]
GOOSENECK	<ul> <li>+ Lift axle</li> <li>+ Spare wheel carrier</li> <li>+ High front wall</li> <li>+ Sidewalls</li> </ul>			Center beam, Fifth wheel load	57,300 lbs/ 77,100 lbs/ 97,000 lbs [26 t/35 t/44 t]	57,300 lbs [26 t]	57,300 lbs [261]
	<ul> <li>+ Premium tool box</li> <li>+ Loading ramp</li> <li>+ Cable winch</li> <li>+ Stowage aids for accessories</li> </ul>			Outside position beams, Fifth wheel load	66,100 lbs/ [20 t/30 t]	_	_
LOADING PLATFORM	<ul> <li>+ Diesel power pack</li> <li>+ Long material trestle, stanchion pocket strip</li> <li>+ Outriggers</li> </ul>			Loading height	depending on the design of the deck	3' 6" (+1' 4"/-8") [1,080 mm (+400 mm/-200 mm)]	3' 7" (+1' 4"/-8") [1,085 mm (+400 mm/-200 mm)]
	<ul> <li>+ Threaded bushings</li> <li>+ Load-securing trestle</li> <li>+ Sliding table</li> </ul>			Axle compensation	10" [270 mm]	2' [600 mm]	2' [600 mm]
REAR	<ul> <li>+ Insertable wheel recesses</li> <li>+ Various rear designs</li> <li>+ Hydraulic ramp sideshift</li> </ul>			Tires Vehicle width	245/70 R 17.5 8' 4"/9' [2,550 mm/2,750 mm]	245/70 R 17.5 9' 10" [2,990 mm]	245/70 R 17.5 9' 10" [2,990 mm]
	<ul> <li>+ Climbing pads</li> <li>+ Mechanical/hydraulic landing legs</li> </ul>			Axle spacing	5' [1,525 mm]	5' [1,525 mm]	5' [1,525 mm]
	<ul> <li>+ Detachable ramps</li> <li>+ Ramps in a variety of widths, lengths and coverings</li> </ul>			Spacing between tridems	_	23' 9"-23' 1" [7,250-7,045 mm]	6' 7"/ 14' 1" [2,000-4,300mm]
				Extendability	Rigid Single telescopic	2x18.1 ft [2x5,520 mm]	<b>3x 7' 7"</b> [3x2,300 mm]
				Maximum steering angle	45°	60°	60°
	Y CONTRACTOR OF CONTRACTOR OFO			Width excavator boom recess*	2' 6"/3' 1" [760 mm/960 mm]	_	_
	\$22 Juni 1			Number of axles	2-4	9	6/9/12







## **NOTHING IS IMPOSSIBLE FLATBED SEMI-TRAILERS**

Transporting heavy-duty and longer goods - irrespective of whether the load is crane ballast, crane jibs, trusses or components for wind energy plants, our flatbed semi-trailers are varied and suitable for anything. Equipped with up to three extension stages and a loading length of well over 180' [55m], our flatbed semi-trailer can adapt perfectly to any load. This provides you with the greatest possible flexibility in your operation planning and enables you to react appropriately to any challenge.

#### PREPARED FOR ANYTHING

With a loading deck length of over 180' [55 m], Goldhofer is well prepared for any transportation task. Optionally available with hydraulic axle suspension, our flatbed semi-trailers with air suspension are designed for transporting extreme long loads over the road. Even if it gets tight, these trailers are convincing with their excellent maneuverability. These trailers are available with an offset gooseneck for an even lower loading deck height and they give you an optimal utilization of your tractor fleet.



CONTENTS

#### SPZ-L | SPZ-GL

22





## SPZ-L | SPZ-GL PREPARED FOR ANYTHING



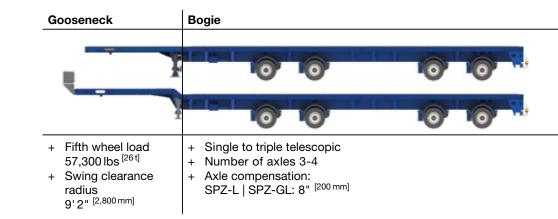


PRACTICAL LASHING CONCEPT

COST EFFECTIVE TRANSPORT SOLUTION



ACCESSORIES







TRANSPORT TECHNOLOGY

- **BENEFITS** Various loading heights
  - Description Optimized loading area for every utilization
- **TECHNICAL** + Axle load (depending on countryrelated regulations) + Loading height
  - + Tires
  - + Vehicle width
  - + Axle spacing


26,455 lbs at 50 mph [12 t at 80 km/h]

4' (+5"/-2") [1,235 mm (+140 mm/-60 mm)]

245/70 R 17,5 8'4" [2,550 mm] 5' **11"** [1,810 mm]

#### MAXIMUM FLEXIBILITY

Our flatbed semi-trailer always demonstrates its complete performance capability, not just when transporting wind energy components.



## **SPZ-FAMILY** TECHNICAL DATA

			SPZ- SPZ-
O	TECHNICAL DATA	Axle load (depending on country- related regulations)	<b>26,45</b> [12t at
		Fifth wheel load	57,32 [26 t]
		Loading height	4' (+5 [1,235 r
		Axle compensation	<b>8"</b> [200 mr
		Axle spacing	<b>6'</b> [1,810 r
		Tires	245/7
		Vehicle width	<b>8' 4"</b> [2,550 r
		Extendability	Singl
		Number of axles	3-4





### PZ-L PZ-GL

6,455 lbs at 50 mph It at 80 km/h]

### 7,320 lbs

(+5"/-2") 235 mm (+140 mm/-60 mm)]

0 mm]

310 mm]


#### 45/70 R 17,5

4" 550 mm]

ingle to triple telescopic



### »BLADES« LIGHTWEIGHT, FLEXIBLE AND ECONOMICAL



#### **BENEFITS** » Easy handling of obstacles on the route

- Low overall weight and less fuel consumption » Reduced overall transport costs
- Transports with rotor blades over 230' possible

TECHNICAL + Dead weight

- + Dead weight root frame adaptor
- + Capacity
- + Swing clearance radius
- + Hydraulic stroke

10,000 lbs [4.6 t] 660-1,100 lbs [0.3t-0.5t] 55,000 lbs [25 t] 9'2" <sup>[2,800 mm]</sup> [1] 11'2" [3,400 mm] [2] 4'5" <sup>[1,350 mm]</sup> <sup>[1]</sup>

5'5" <sup>[1,650 mm]</sup> <sup>[2]</sup>









_		
. 3	SN-L 4	SN-L 5
0 lbs at 50 mph <sup>km/h]</sup>	26,000 lbs at 50 mph [12t at 80 km/h]	26,000 lbs at 50 mph [12t at 80 km/h]
mm]	7" <sup>[190 mm]</sup>	7" <sup>[190 mm]</sup>
ires 245/75 R 17.5 ires 285/70 R 19.5	Twin tires 245/70 R 17.5 Twin tires 285/70 R 19.5	Twin tires 245/70 R 17.5 Twin tires 285/70 R 19.5
0 lbs <sup>[7 t]</sup>	18,000 lbs <sup>[8 t]</sup>	22,000 lbs [10 t]
2,550 mm]	8'4" <sup>[2,550 mm]</sup>	8'4" <sup>[2,550 mm]</sup>
	± 50°	± 50°





#### NORTH AMERICA'S LEADING PROVIDER OF TRANSPORT TECHNOLOGY EQUIPMENT

From small excavators to wind blades, compact transformers, bulky machinery to mining machinery and parts to petrochemical plants: Without a doubt, our vehicles are operation-oriented and optimally adapted to the respective requirements of your transport tasks.



#### WWW.GOLDHOFER.COM

#### GOLDHOFER INC.

7401 Riviera Boulevard, Miramar, FL 33023, USA Telephone: +1 954 433 5617, Fax: +1 954 433 5445 Web: www.flitelineusa.com, E-Mail: info.usa@goldhofer.com

#### GOLDHOFER AKTIENGESELLSCHAFT

Donaustrasse 95, 87700 Memmingen/Germany Telephone: +49 8331 15-0, Fax: +49 8331 15-239 Web: www.goldhofer.com, E-Mail: info@goldhofer.com

#### SALES

Telephone: +1 954-433-5617 E-Mail: info.usa@goldhofer.com

#### SERVICES AND SPARE PARTS

Telephone: +1 954-433-5617 E-Mail: parts.usa@goldhofer.com

MADE FOR YOUR MISSION